



Via monte Nero, 40/B - 21049 TRADATE (VA) ITALY

Phone: +39 (0)331841070 Fax:+39 (0)331841950 - e-mail:datexel@datexel.it - www.datexel.it

FEATURES

- AC line input: 24, 120 or 230 Vac @ 50-60 Hz
- Two galvanic isolated regulated outputs
- Power supply unit for transmitters
- EMC compliant CE mark
- In compliance with the safety standard
- Suitable for DIN rail mounting in compliance with EN 50022 and EN-50035

Double regulated output power supply unit

DAT 411R



GENERAL DESCRIPTION

The power supply unit DAT 411R is designed to provide two regulated galvanic isolated outputs to power the DATEXEL devices like transmitters and low current consumption converters.

In function of the version, the device can accept three input voltage values:24, 120 o 230 Vac.

The DAT 411R is in compliance with the Directive 2004/108/EC on the Electromagnetic Compatibility.

It is housed in a plastic enclosure of 28 mm thickness suitable for DIN rail mounting in compliance with EN-50022 and EN-50035 standards.

USER INSTRUCTIONS

The DAT 411R must be connected as follows:

The input connections must be made as shown in the section "Input connections".

The input voltage (AC line) must be applied between the terminals G (IN AC) and H (IN AC).

The output connections must be made as shown in the sections "Output 1 & 2 connections"

The output signal Out 1 is provided between the terminals F (+Vout1) and E (GND1), The output signal Out 2 is provided between the terminals D (+Vout2) and C (GND2).

To install the transmitter refer to section "Installation Instructions".

TECHNICAL SPECIFICATIONS (Typical at 25 °C and in nominal conditions)	
Input	
Input voltage	24 Vac ± 10 % @ 50-60 Hz.
	120 Vac ± 10 % @ 50-60 Hz.
	230 Vac ± 10 % @ 50-60 Hz.
Outputs	
Output 1 (Out 1)	20 Vdc @ 30 mA regulated
Output 2 (Out 2)	20 Vdc @ 30 mA regulated
Load resistance (Rload)	see section "Load characteristic"
Environmental data	
Safety	EN 61010-1
Electromagnetic Compatibility (EMC)	
(for industrial environments)	Immunity: EN 61000-6-2; Emission: EN 61000-6-4.
Operating Temperature	-20 ÷ 60 °C
Storage Temperature	-40 ÷ 85 °C
Humidity (not condensed)	0 ÷ 90%
Weight	about 130 g

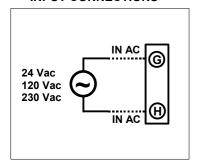
INSTALLATION INSTRUCTIONS

The device DAT 411R is suitable for DIN rail mounting.

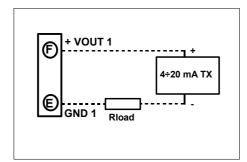
It is necessary to install the device in a place without vibrations; avoid to routing conductors near power signal cables .

DAT 411R CONNECTIONS

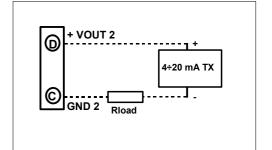
INPUT CONNECTIONS



OUTPUT 1 CONNECTIONS

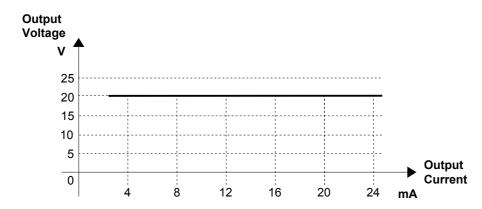


OUTPUT 2 CONNECTIONS

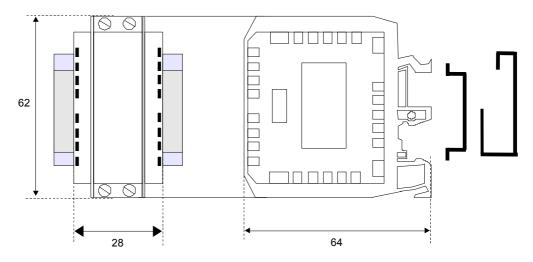


Note: terminals A and B not connected (NC).

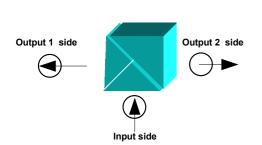
LOAD CHARACTERISTIC



DIMENSIONS (mm)



ISOLATION STRUCTURE



HOW TO ORDER

The DAT 411R is supplied as requested from the customer in phase of order.(24, 120 or 230 Vac).

ORDER CODE: DAT 411R 230 Vac

AC line value